revision: date:

Jun 2013

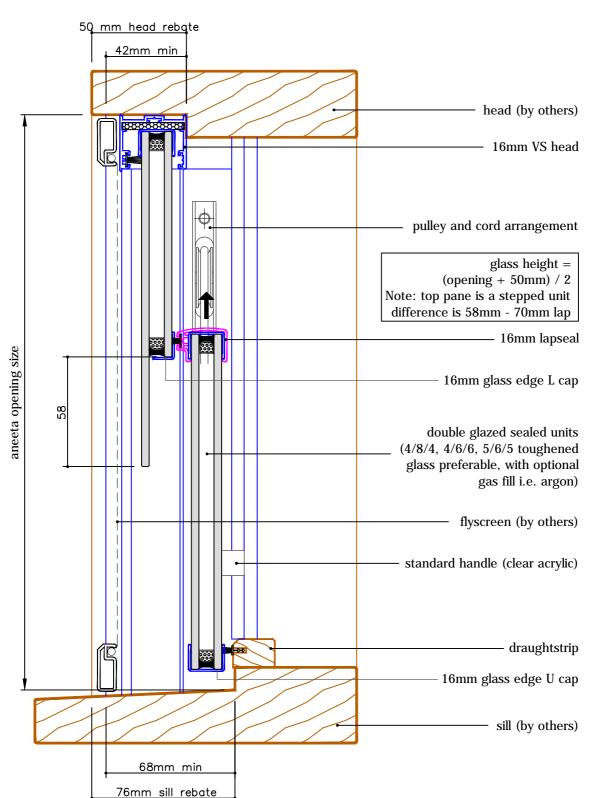
DOUBLE GLAZED PRODUCT



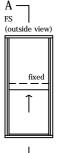
2 pane servery 16mm double hung in timber frames

(top pane fixed - medium box, double glazed - CLEARSTEP model)

with aluminium covers vertical section A-A



inside



Jun 2013

DOUBLE GLAZED PRODUCT

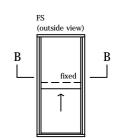


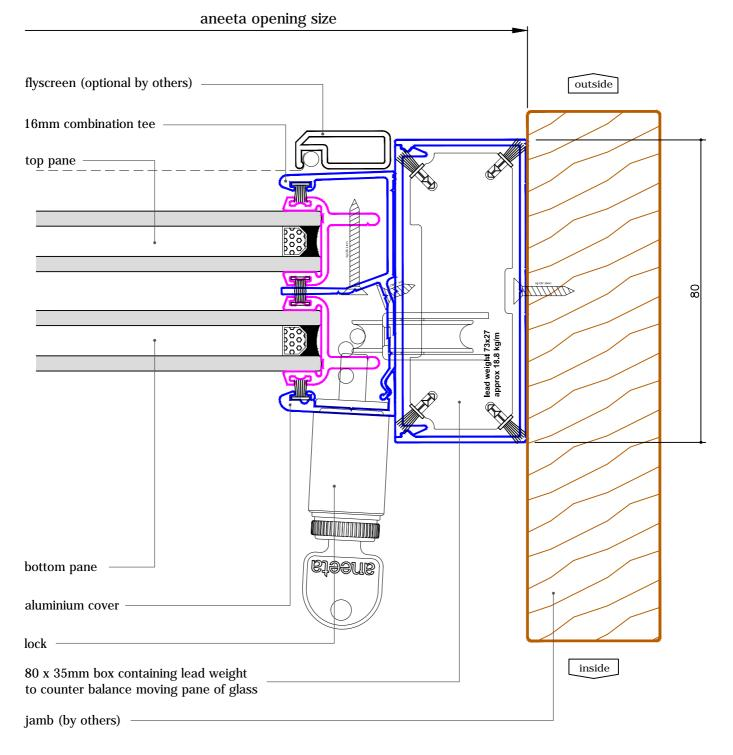
2 pane servery 16mm double hung in timber frames

(top pane fixed - medium box, double glazed - CLEARSTEP model)

with aluminium covers horizontal section B-B

glass width = opening - 110mm





revision: date:

Jun 2013

DOUBLE GLAZED PRODUCT

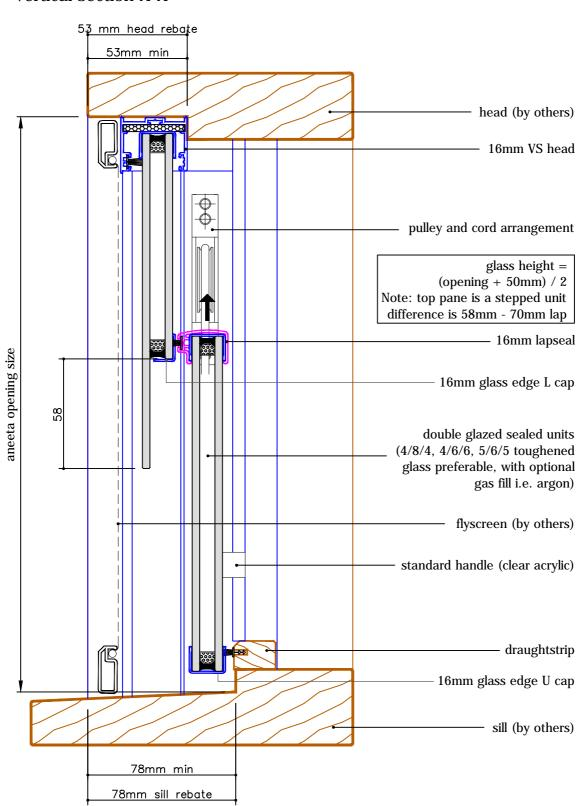


fixed

2 pane servery 16mm double hung in timber frames

(top pane fixed - large box, double glazed - CLEARSTEP model)

with aluminium covers vertical section A-A



inside

Jun 2013

DOUBLE GLAZED PRODUCT




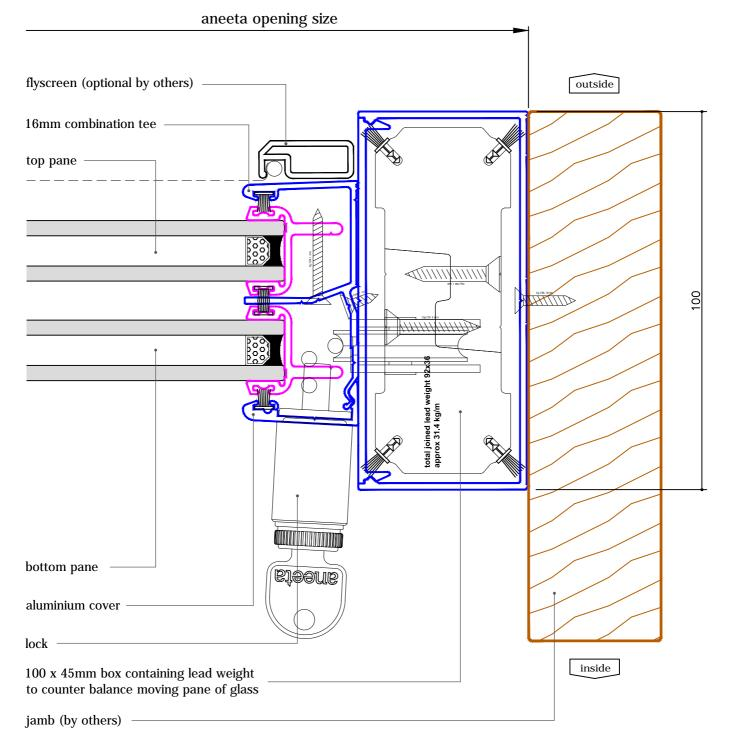
2 pane servery 16mm double hung in timber frames

(top pane fixed - large box, double glazed - CLEARSTEP model)

with aluminium covers horizontal section B-B

glass width = opening - 130mm





revision: date:

Jun 2013

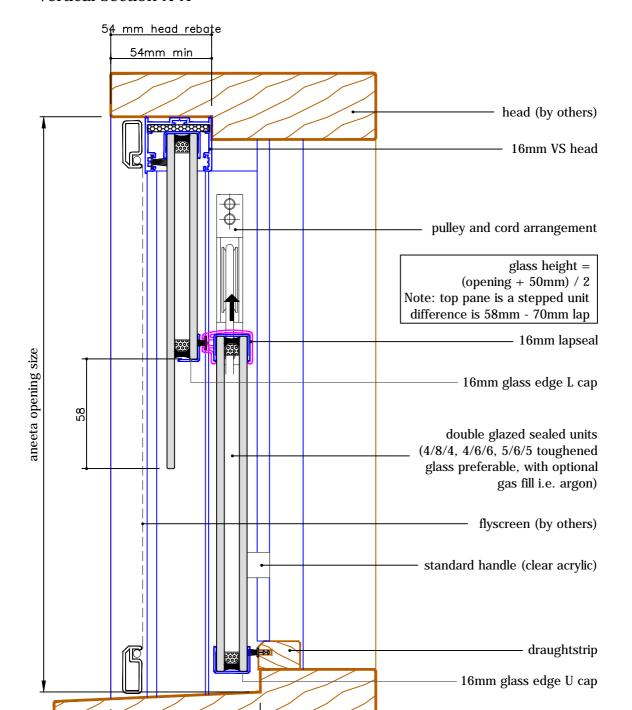
DOUBLE GLAZED PRODUCT



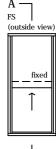
2 pane servery 16mm double hung in timber frames

(top pane fixed - extra large box, double glazed - CLEARSTEP model)

with aluminium covers vertical section A-A



inside



79mm min
79mm sill rebate

sill (by others)

revision: 2
date: Jun 2013

DOUBLE GLAZED PRODUCT



2 pane servery 16mm double hung in timber frames

(top pane fixed - extra large box, double glazed - CLEARSTEP model)

with aluminium covers horizontal section B-B

glass width = opening - 192mm

